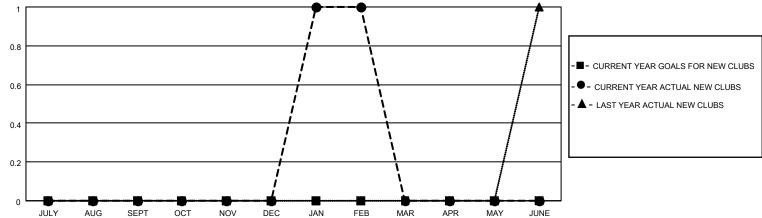
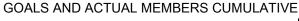
MONTHLY MEMBERSHIP PROGRESS REPORT

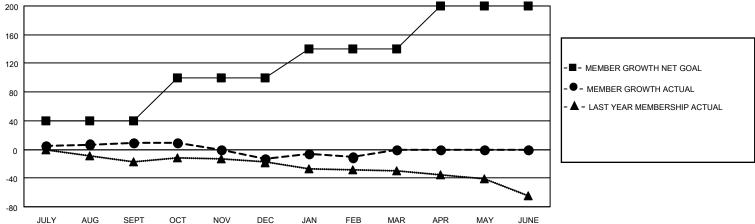
LOCATION AUSTRALIA

District 201V5

Clubs RESULTS FOR 2021-2022				Members RESULTS FOR 2021-2022			
JULY/AUG/SEPT	0	0	0	JULY/AUG/SEPT	40	34	19
OCT/NOV/DEC	0	0	1	OCT/NOV/DEC	60	17	38
JAN/FEB/MAR	0	1	0	JAN/FEB/MAR	40	32	30
APR/MAY/JUNE	0	0	0	APR/MAY/JUNE	60	0	0







DROPPED CLUBS: 1		25 CLUBS OF 65 ADDED 1 OR MORE NEW MEMBERS	GENDER DISTRIBUTION		
		WORLE NEW WEWBERG	MALE	751 (63.54%)	
			FEMALE	431 (36.46%)	
DROPPED MEMBERS			NON BINARY	0 (0.00%)	
			PREFER NOT TO ANSWER	0 (0.00%)	
DECEASED	5			, ,	
CLUB CANCELLED	0	CLICK HERE FOR CUMULATIVE	TOTAL FAMILY UNIT MEMBERS	144	
OTHER	82	MEMBERSHIP DATA			
TOTAL	87		FAMILY MEMBERS PAYING HA	LF DUES 74	

Results as of: 2/28/2022